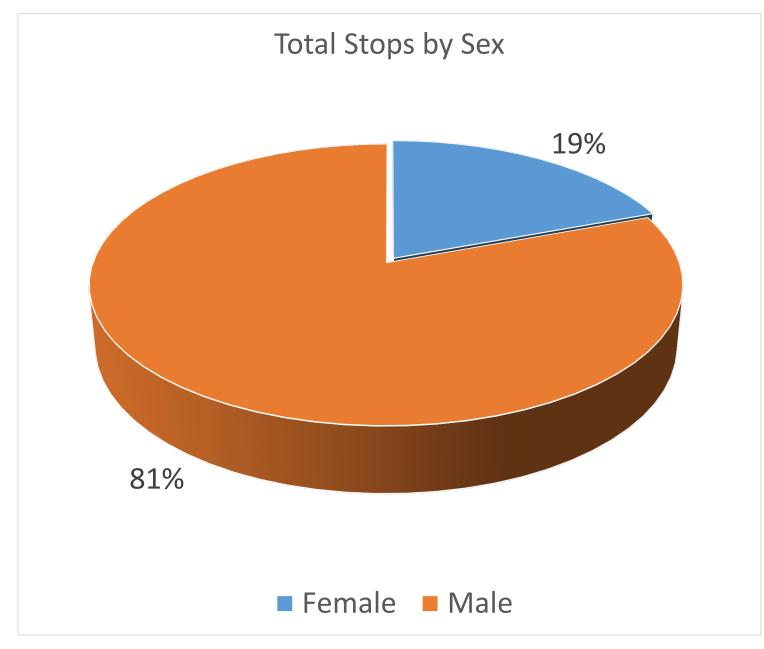
Racial Profiling Report

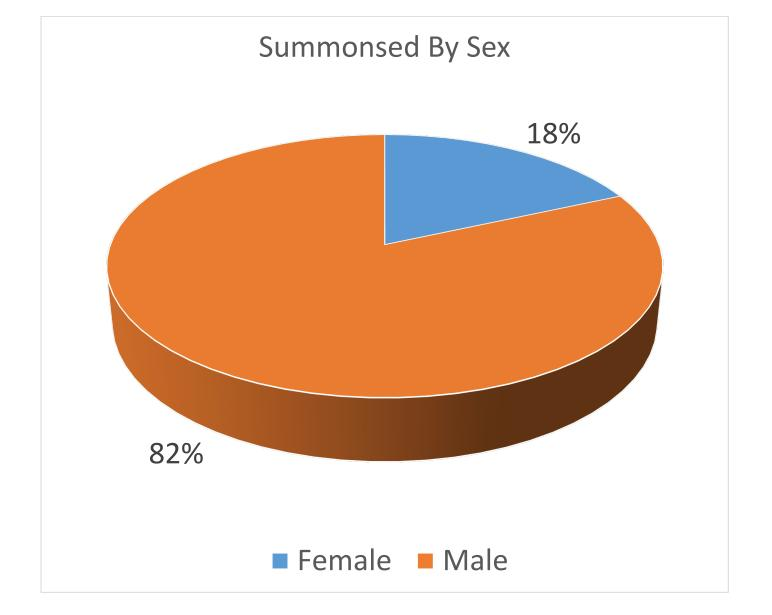


July to December 2020

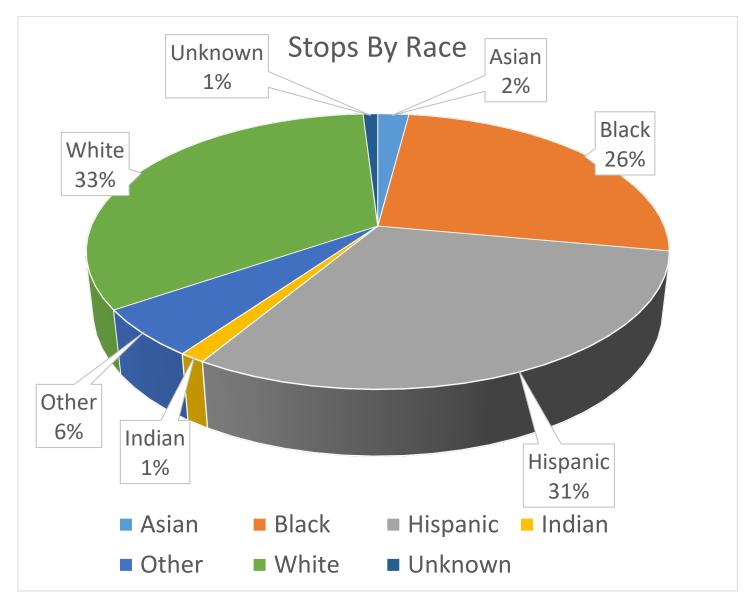
To: Commissioner Thomas A. Gleason



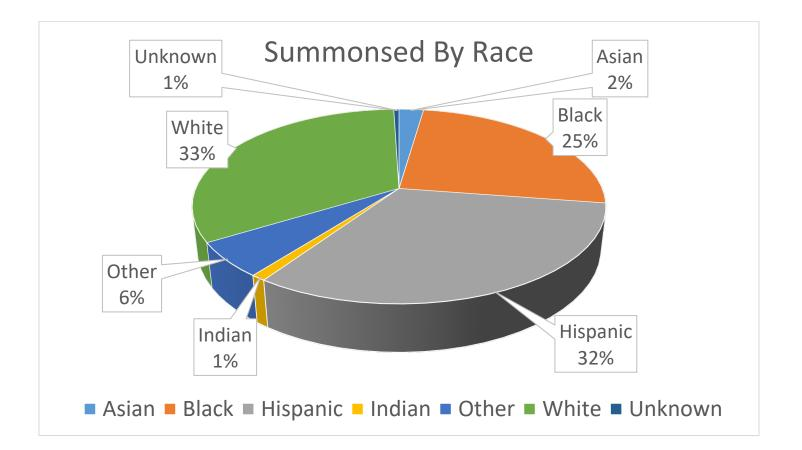
Category	Total Stops
Female	840
Male	3494
Grand Total	4334



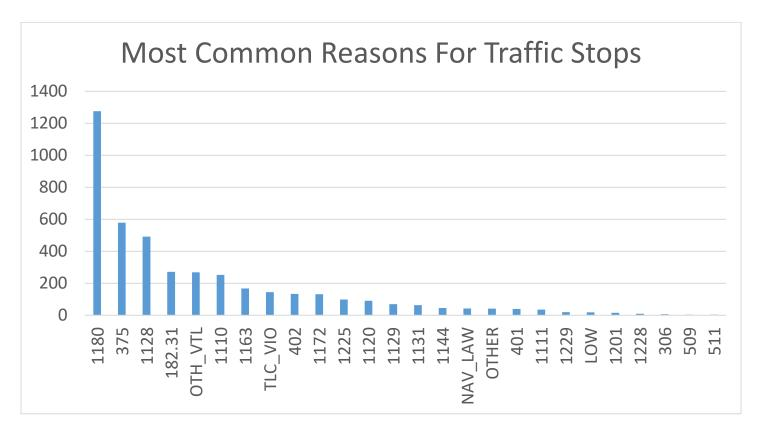
Category	Total Summonsed	
Female	453	
Male	1995	
Grand Total	2448	



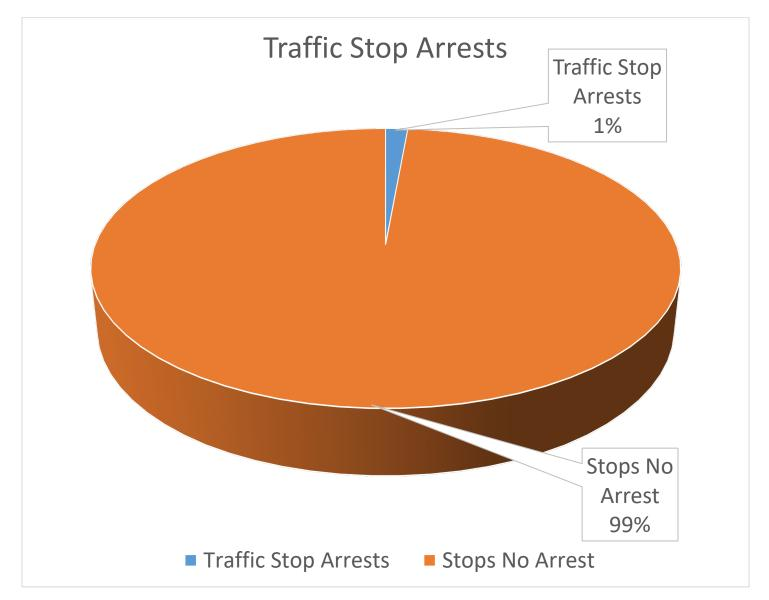
Category	Total Stops
Asian	89
Black	1120
Hispanic	1331
Indian	53
Other	243
White	1456
Unknown	42
Grand Total	4334



Category	Summonsed
Asian	56
Black	615
Hispanic	786
Indian	24
Other	141
White	814
Unknown	12
Grand Total	2448



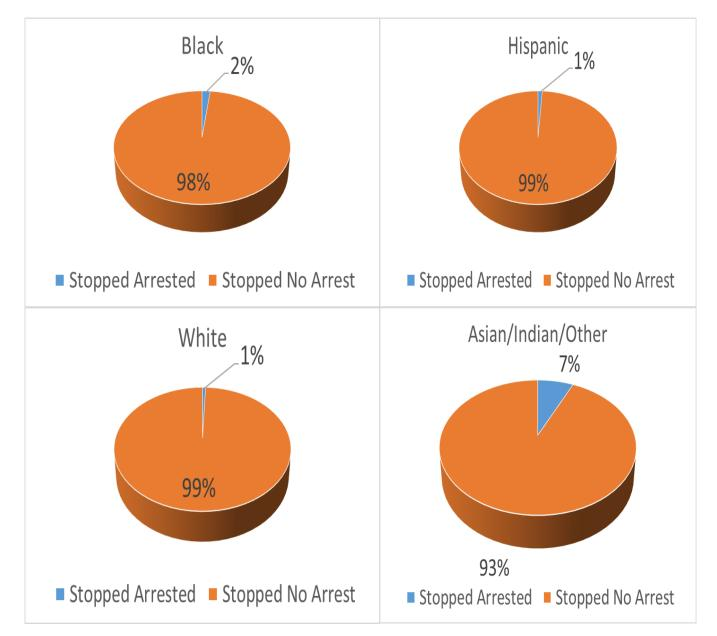
Reason	Percent	Description	
1180	29.46%	Speed	
375	13.37%	Veh Equip Violation	
1128	11.36%	Unsafe Lane Change	
182.31	6.28%	Restricted Vehicle	
OTH_VTL	6.21%	Other VTL	
1110	5.84%	Fail To Traffic Control Device	
1163	3.88%	Turning from wrong lane	
TLC_VIO	3.35%	Taxi and Limo	
402	3.09%	Improper Plate	
1172	3.05%	Failed To Stop at Stop Sign	
1225	2.29%	Cell Phone	
1120	2.10%	Failed to Keep Right	
1129	1.62%	Following Too Close	
1131	1.48%	Driving on Shoulder	
1144	1.06%	Failure to Yield Emergency Vehicle	
NAV_LAW	0.99%	Navigation Law	
OTHER	0.97%	Other Law	
401	0.92%	Unregistered Vehicle	
1111	0.83%	Traffic Control Device	
1229	0.46%	Seat Belt Violation	
LOW	0.44%	Laws of Westchester	
1201	0.37%	Parking/Stop on Pavement	
1228	0.23%	Passengers in Trailer	
306	0.16%	Inspection	
509	0.09%	Unlicensed	
511	0.09%	Suspended License	



Traffic Stop Arrests	61	1.43%
Traffic Stops No Arrest	4273	98.57%
Total Traffic Stops	4334	

Percentage of Racial Categories Stopped, Arrested

Category	<u>Count</u>	Stopped Arrested	Stopped No Arrest
Black	20	2%	98%
Hispanic	14	1%	99%
Asian/Indian/Other ¹	17	7%	93%
White	10	1%	99%



¹ These categories have very small amounts of data, so they have been combined.